

# WEEKLY NEW BRUNSWICK INFLUENZA REPORT

Reporting period: January 16 to January 22, 2022 (week 3)

### Summary

# In New Brunswick, influenza activity remains low in week 3

#### New Brunswick:

- There have been 2 positive influenza cases in week 3, both influenza A(unsubtyped) viruses. Since the beginning of the season, 18 cases have been reported, 17 influenza A (unsubtyped) and 1 influenza B.
- There has been no influenza associated hospitalizations during week 3. Since the beginning of the season, 2 hospitalizations have been reported and no deaths.
- The ILI consultation rate was 40.0 per 1,000 patients visits for week 3. The ILI rate was higher than the expected levels for this time of year.
- No ILI or influenza outbreaks were reported in week 3. So far this season, no influenza outbreaks have been reported.

#### Canada:

- For week 3, influenza activity across Canada remains low for this time of year. Sporadic detections of influenza continue to be reported; however, there remains no evidence of community circulation of influenza.
- Nationally, 9 laboratory detections (7 A & 2 B) of influenza were reported in week 3.
- In week 3, 12,711 participants reported to FluWatchers with 0.77% of participants reporting cough and fever.

#### International:

#### Seasonal influenza:

The current influenza surveillance data should be interpreted with caution as the ongoing COVID-19 pandemic have influenced to varying extents health seeking behaviours, staffing/routines in sentinel sites, as well as testing priorities and capacities in Member States. The various hygiene and physical distancing measures implemented by Member States to reduce SARS-CoV-2 virus transmission have likely played a role in reducing influenza virus transmission. Globally, influenza activity remained low and appeared to decrease. In some countries influenza activity reached the levels seen this time of year in pre-COVID-19 period. In the temperate zones of the northern hemisphere, influenza activity although still low appeared to increase in some countries with detections of mainly influenza A (H3N2) viruses and in China B-Victoria lineage viruses. In North America, influenza virus detections were predominately A(H3N2) among those detected and subtyped. Influenza detections remained low compared to similar periods in past seasons (except 2020-2021). RSV activity continued to decrease in the USA and Canada. In Europe, influenza activity appeared to decrease. Influenza A(H3N2) predominated. In East Asia, influenza activity continued on an increasing trend in China, while influenza illness indicators and activity remained low in the rest of the subregion. Influenza B-Victoria lineage viruses predominated. In Western Asia and Northern Africa, continuous influenza transmission has been reported in some countries. In the Caribbean and Central American countries, some influenza activity was reported with influenza A(H3N2) predominating. In tropical South America, influenza A(H3N2) detections remained elevated. Severe acute respiratory infection (SARI) levels were above the epidemic threshold in some countries. In tropical Africa, overall influenza activity continued on a decreasing trend. In Southern Asia, influenza virus detections of predominately influenza A(H3N2) increased overall, although several countries are reporting already declining influenza activity trends. In South East Asia, sporadic influenza detections were reported in the Philippines. In the temperate zones of the southern hemisphere, influenza activity remained low overall, although increased detections of influenza A (H3N2) were reported in some countries in temperate South America.

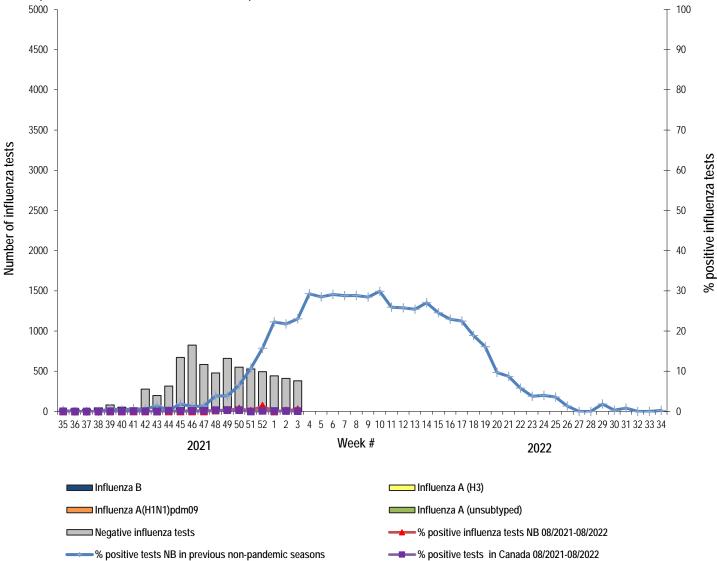
#### **Emerging Respiratory Viruses:**

- <u>COVID-19</u>: On December 31, 2019, a cluster of cases of pneumonia was reported in Wuhan, China, and the cause was confirmed as a new coronavirus that had not previously been identified in humans (COVID-19). As of February 1, 2022, 3,066,903 cases of COVID-19 infection in Canada have been identified with 34,033 deaths. Twenty-nine thousand four hundred and ninety-four cases have been identified in New Brunswick with 249 deaths. As of February 1, the WHO reported globally 376 478 335 confirmed cases and 5 666 064 deaths. For more timely updates, please visit the following websites:
  - o WHO: https://www.who.int/emergencies/diseases/novel-coronavirus-2019
  - o PHAC: https://www.canada.ca/en/public-health/services/diseases/2019-novel-coronavirus-infection.html
  - o NB: https://www2.gnb.ca/content/gnb/en/departments/ocmoh/cdc/content/respiratory\_diseases/coronavirus.html
- MERS CoV:
  - o WHO: http://www.who.int/csr/disease/coronavirus infections/en/
  - CDC: http://www.cdc.gov/coronavirus/mers/
  - o Updated Risk Assessment (August 2018): http://www.who.int/csr/disease/coronavirus\_infections/risk-assessment-august-2018.pdf?ua=1
- Avian Influenza:
  - o WHO: www.who.int/csr/disease/avian influenza/en/index.html

# 1) Influenza Laboratory Data<sup>1</sup>

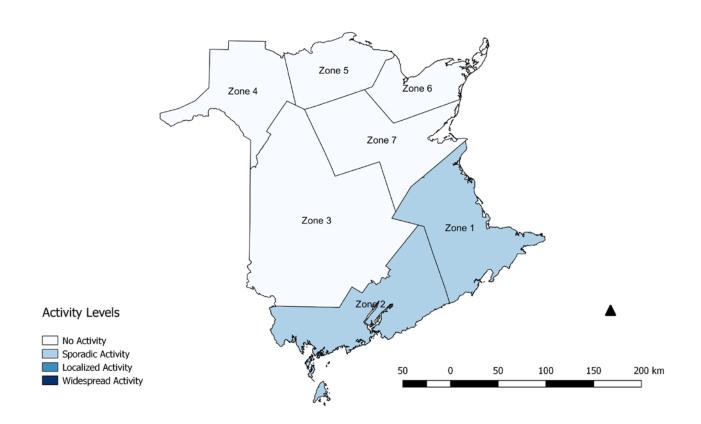
- Influenza activity remains low in week 3.
- Two influenza cases were reported during week 3, both influenza A (unsubtyped) viruses.
- Since the beginning of the season, 18 cases have been reported, 17 influenza A (unsubtyped) viruses and 1 influenza B virus.

<u>Graph 1</u>: Number and percent of positive influenza specimens in New Brunswick by week, up to January 22, 2022 (data source: G. Dumont Lab results)



<sup>&</sup>lt;sup>1</sup> Surveillance specimens are submitted by recruited New Brunswick Sentinel Practitioner Influenza Network (NB SPIN) practitioners, which are comprised of sites in Emergency Rooms, in Family Practice, in First Nations communities, in Nursing Home, in Universities and in Community Health Centers. Diagnostic specimens are submitted by physicians in the community/hospital setting. Influenza laboratory data is comprised of results from surveillance and diagnostic specimens. All laboratory specimens are tested using a real-time PCR assay, which is a rapid detection method designed for detection of all known variants of influenza A and B. All laboratory-confirmed cases are reported for the week when laboratory confirmation was received.

Figure 2: Influenza/ILI activity levels<sup>2</sup> by Health Zones, in New Brunswick, for week 3, season 2021/2022.



<sup>&</sup>lt;sup>2</sup> No activity is defined as no laboratory-confirmed influenza detections in the reporting week, however, sporadically occurring ILI may be reported. Sporadic activity is defined as sporadically occurring ILI and lab confirmed influenza detection(s) with no outbreaks detected within the influenza surveillance region.

<sup>&</sup>lt;u>Localized activity</u> is defined as evidence of increased ILI with lab confirmed influenza detection(s) and outbreaks in schools, hospitals, residential institutions and/or other types of facilities occurring in less than 50% of the influenza surveillance region.

Widespread activity is defined as evidence of increased ILI with lab confirmed influenza detection(s) and outbreaks in schools, hospitals, residential institutions and/or other types of facilities occurring in greater than or equal to 50% of the influenza surveillance region.

<u>Table 1</u>: Positive influenza cases by Health Region, in New Brunswick for reporting week, cumulative current and previous seasons. (data source: G. Dumont lab results up to January 15, 2022)

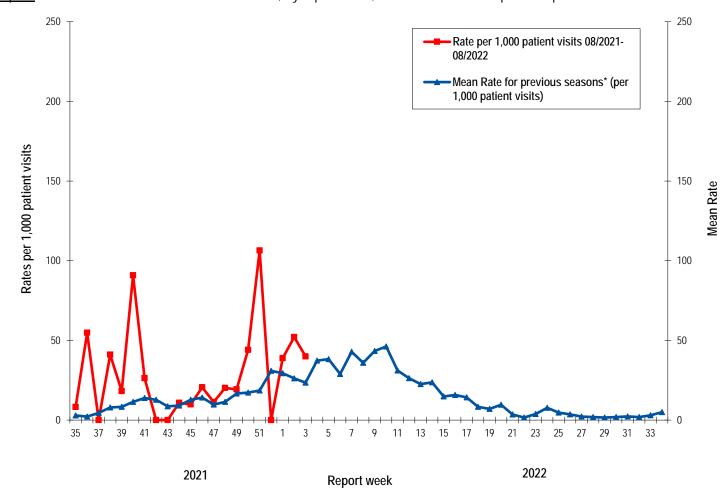
	Reporting period:						Cumulative: (2021/2022 season)						Cumulative: (2020/2021 season)					
	January/16/2022–January/22/2022						Aug./29/2021 – January/22/2022						Aug./23/2020 –Aug./28/2021					
					В	A & B					В	A & B					В	A & B
Zone	А					co- infection	A				co- infection	А				co- infectio n		
	A(H3)	(H1N1) pdm09	Unsubty ped/ Other	A Total	Total	Total	A(H3)	(H1N1) pdm09	Unsubty ped/ Other	A Total	Total	Total	(H3)	(H1N1) pdm09	Unsubty ped/ Other	A Total	Total	Total
Zone 1	0	0	1	1	0	0	0	0	4	4	0	0	0	0	0	0	1*	0
Zone 2	0	0	1	1	0	0	0	0	6	6	0	0	0	0	0	0	0	0
Zone 3	0	0	0	0	0	0	0	0	0	0	1	0	0	0	0	0	0	0
Zone 4	0	0	0	0	0	0	0	0	7	7	0	0	0	0	0	0	0	0
Zone 5	0	0	0	0	0	0	0	0	0	0	0	0	0	0	0	0	0	0
Zone 6	0	0	0	0	0	0	0	0	0	0	0	0	0	0	0	0	0	0
Zone 7	0	0	0	0	0	0	0	0	0	0	0	0	0	0	0	0	0	0
Total NB	0	0	2	2	0	0	0	0	17	17	1	0	0	0	0	0	1*	0

<sup>\*</sup>This positive influenza detection is associated with recent live attenuated influenza vaccine receipt and does not represent community circulation of seasonal influenza viruses.

# 2) ILI Consultation Rates<sup>3</sup>

- The ILI consultation rate was 40.0 per 1,000 patients visits for week 3. The ILI rate was higher than the expected levels for this time of year.
- During week 3, the sentinel response rate was 21% for both the FluWatch sentinel physicians and the NB SPIN practitioners.

Graph 2: ILI Consultation Rates in New Brunswick, by report week, season 2021/22 compared to previous seasons\*



<sup>\*</sup> The mean rate was based on data from the 1996/97 to 2020/2021 seasons and excludes the Pandemic season (2009/10, 2020/21).

<sup>&</sup>lt;sup>3</sup> A total of 28 practitioner sites (16 FluWatch sentinel physicians and 12 NB SPIN sites) are recruited this season to report the number of ILI patients and total patient consultations one day during a reporting week.

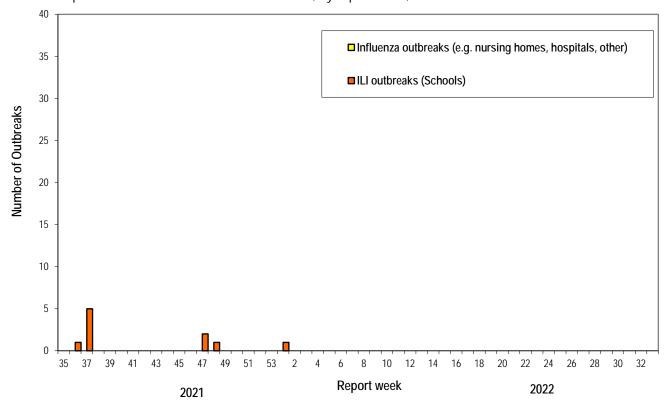
# 3) ILI and Laboratory-Confirmed Outbreak Data

<u>Table 2</u>: New ILI activity/outbreaks in New Brunswick nursing homes and schools\* for the reporting week and current season.

	Janua	O mar lather that				
	Lab-confirmed outbreaks in Nursing homes <sup>4</sup>	ILI school outbreaks <sup>5</sup> *	Lab-confirmed outbreaks in Other settings <sup>4</sup>	Cumulative # of outbreaks season 2021-2022*		
Zone 1	0 out of 15	0 out of 74	0	6		
Zone 2	0 out of 16	0 out of 81	0	1		
Zone 3	0 out of 16	0 out of 95	0	0		
Zone 4	0 out of 5	0 out of 22	0	0		
Zone 5	0 out of 2	0 out of 18	0	0		
Zone 6	0 out of 9	0 out of 35	0	0		
Zone 7	0 out of 5	0 out of 27	0	0		
Total NB	0 out of 68	0 out of 352	0	7*		

<sup>\*</sup>During this influenza season, 2021-2022, the number of ILI outbreaks in school (based on greater than 10% absenteeism in school due to ILI symptoms, which for many schools cannot be determined) will likely be skewed due to the ongoing COVID-19 pandemic, specifically increased vigilance in schools to monitor and report absenteeism due to ILI, as well as the increased restrictions on attendance for children with symptoms of viral respiratory illness and the prudence of parents/guardians to send their children to school. Therefore, the number of ILI outbreaks in schools should be interpreted with caution and should not be compared to previous non-pandemic seasons.

<u>Graph 3</u>: Number of Influenza Outbreaks (nursing homes, hospitals, other)<sup>4</sup> and ILI Outbreaks (schools)<sup>5</sup> reported to Public Health in New Brunswick, by report week, season 2021/22.



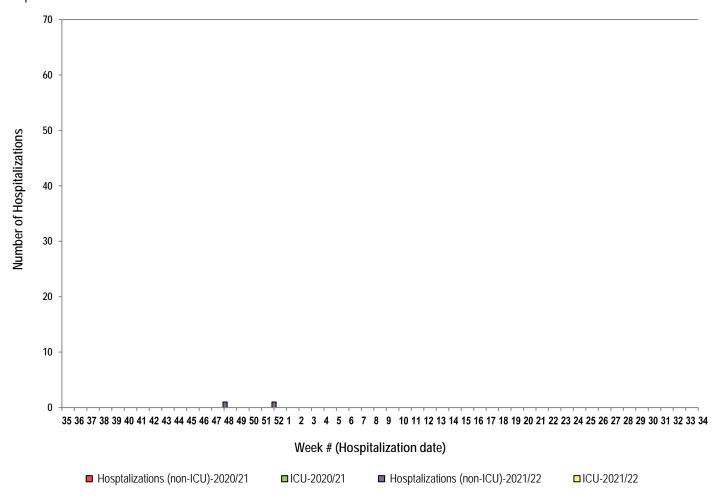
<sup>&</sup>lt;sup>4</sup> Two or more ILI cases within a seven-day period, including at least one laboratory-confirmed case of influenza. Outbreaks are reported in the week when laboratory confirmation is received.

6

<sup>&</sup>lt;sup>5</sup> Schools reporting greater than 10% absenteeism which is likely due to ILI.

# Influenza associated Hospitalization<sup>6</sup> and Death<sup>7</sup> Surveillance<sup>8</sup>

Graph 4: Influenza associated Hospitalizations and ICU admissions in New Brunswick, by week of hospitalization for current and past season.\*



\*No deaths have been reported so far in season 2021-2022.

National Flu Watch Program - Additional information on influenza activity in Canada and around the world is available on the Public Health Agency of Canada's website at: http://www.phac-aspc.gc.ca/fluwatch/

World-https://www.who.int/teams/global-influenza-programme/surveillance-and-monitoring/influenza-updates

Europe: http://www.ecdc.europa.eu/en/healthtopics/seasonal influenza/epidemiological data/Pages/Weekly Influenza Surveillance Overview.aspx

PAHO:http://new.paho.org/hq/index.php?option=com\_content&task=blogcategory&id=805&Itemid=569]

Australia: http://www.health.gov.au/internet/main/publishing.nsf/Content/cda-surveil-ozflu-flucurr.htm] New Zealand: [http://www.surv.esr.cri.nz/virology/influenza weekly update.php

Argentina: http://www.msal.gov.ar/ South Africa: http://www.nicd.ac.za/

US: www.cdc.gov/flu/weekly/

Prepared by the Communicable Disease Control Unit, Office of the Chief Medical Officer of Health, Tel: (506) 444-3044

<sup>&</sup>lt;sup>6</sup> Hospitalizations (including ICU admissions) are influenza associated; they may or may not be due to influenza.

<sup>&</sup>lt;sup>7</sup> Deaths are influenza associated; influenza may not be the direct cause of death.

<sup>8</sup> In early January 2014, the Office of the Chief Medical Officer of Health implemented a new provincial surveillance system in collaboration with the Regional Health Authorities to monitor influenza-associated hospitalizations, intensive care unit admissions and deaths. A standardized Enhanced Surveillance Form is used to collect data on hospitalizations.