

WEEKLY NEW BRUNSWICK INFLUENZA REPORT

Reporting period: May 15 to May 21, 2022 (week 20)

Summary

In New Brunswick, influenza activity continues to increase

New Brunswick:

- There have been 40 positive influenza cases in week 20. Since the beginning of the season, 113 cases have been reported, 112 influenza A (unsubtyped) and 1 influenza B.
- There have been 14 new influenza associated hospitalizations during week 20. Since the beginning of the season, 40 hospitalizations have been reported with 1 death.
- The ILI consultation rate was 31.3 per 1,000 patients visits for week 20. The ILI rate was higher than the expected levels for this time of year.
- Two new influenza outbreaks were reported in nursing homes and two new ILI school outbreaks were reported in schools in week 20. Since the beginning of the season, 3 influenza outbreaks have been reported.

Canada:

- Influenza activity has declined slightly from the previous week (week 19) but remains above the epidemic threshold. Influenza activity continues to
 be reported in almost all regions of all provinces and territories.
- Nationally, 1793 laboratory detections (1781 A and 12 B) of influenza were reported in week 20. Among detections with detailed age information, the majority of detections were in individuals under the age of 45 years.
- In week 20, 10,892 participants reported to FluWatchers with 1.2% of participants reporting cough and fever.

International:

Seasonal influenza:

The current influenza surveillance data should be interpreted with caution as the ongoing COVID-19 pandemic have influenced to varying extents health seeking behaviours, staffing/routines in sentinel sites, as well as testing priorities and capacities in Member States. The various hygiene and physical distancing measures implemented by Member States to reduce SARS-CoV-2 virus transmission have likely played a role in reducing influenza virus transmission. Globally, influenza activity continued to decrease, following a peak in March 2022. In the temperate zones of the northern hemisphere, influenza activity decreased or remained stable. Detections were mainly influenza A(H3N2) viruses and B/Victoria lineage viruses, with some detections of A(H1N1)pdm09 viruses. In the countries of North America, influenza activity was stable compared to the previous period and influenza positivity were higher than usual for this time of year. Activity was predominantly due to influenza A viruses, with A(H3N2) predominant among the subtyped viruses. Respiratory syncytial virus (RSV) activity remained low in the United States of America (USA) and Canada. In Central Asia, no influenza detections were reported. In Europe, overall influenza continues to decline with influenza A(H3N2) predominant. In East Asia, detections of influenza B (Victoria lineage) viruses continued to decrease in China while influenza A(H3N2) detections increased in the Southern Provinces to make influenza A (H3N2) the predominantly detected virus in China. Elsewhere, influenza illness indicators and activity remained low. In Northern Africa, Tunisia reported a single influenza A (H3N2) detection. In Western Asia, influenza activity was low across reporting countries except Georgia and Qatar where elevated detections of influenza A (H3N2) and mainly influenza A(H3N2) and some influenza A(H1N1)pdm09 and B viruses were reported respectively. In the Caribbean and Central American countries, low influenza activity was reported with influenza A(H3N2) predominant. In tropical South America, low influenza activity was reported with influenza A(H3N2) predominant. In tropical Africa, influenza activity remained low with influenza A(H3N2) predominating followed by influenza B/Victoria lineage viruses. In Southern Asia, influenza virus detections were at low levels with a few influenza A(H3N2), A(H1N1)pdm09 viruses and influenza B detections. In South-East Asia, sporadic detections of influenza A(H3N2) were reported in Singapore and sporadic influenza A and B detections were reported in Malaysia. In the temperate zones of the southern hemisphere, influenza activity was low overall, except in Argentina and Chile. Influenza detections increased in South Africa and Australia. RSV activity increased in parts of Australia and temperate South America and remained at moderate levels in South Africa.

Emerging Respiratory Viruses:

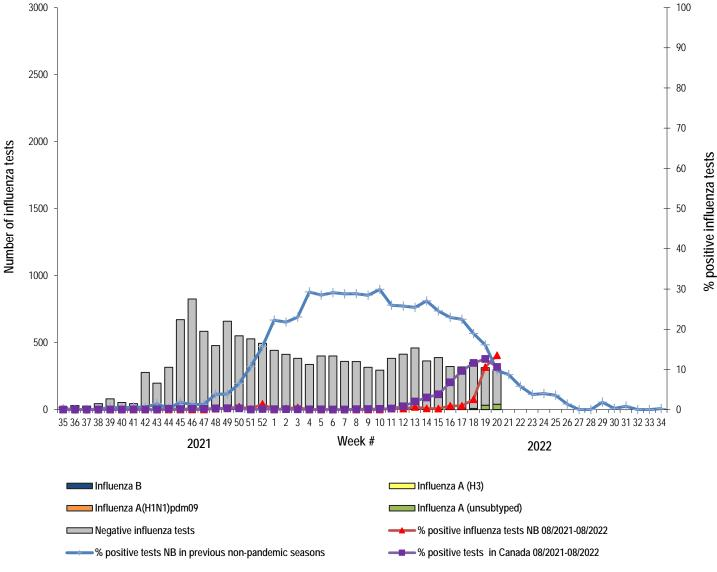
<u>COVID-19</u>: On December 31, 2019, a cluster of cases of pneumonia was reported in Wuhan, China, and the cause was confirmed as a new coronavirus that had not previously been identified in humans (COVID-19). As of May 31, 2022, 3,868,678 cases of COVID-19 infection in Canada have been identified with 40,998 deaths. Sixty-five thousand eight hundred and twelve cases have been identified in New Brunswick with 419 deaths. As of June 1, the WHO reported globally 527 603 107 confirmed cases and 6 290 452 deaths.

For more timely updates, please visit the following websites:

- o WHO: https://www.who.int/emergencies/diseases/novel-coronavirus-2019
- o PHAC: https://www.canada.ca/en/public-health/services/diseases/2019-novel-coronavirus-infection.html
- o NB: https://www2.gnb.ca/content/gnb/en/departments/ocmoh/cdc/content/respiratory_diseases/coronavirus.html
- MERS CoV:
 - o WHO: WHO EMRO | MERS outbreaks | MERS-CoV | Health topics
 - o CDC: <u>http://www.cdc.gov/coronavirus/mers/</u>
- <u>Avian Influenza</u>:
 - o WHO: WHO EMRO | Avian influenza | Avian influenza | Health topics

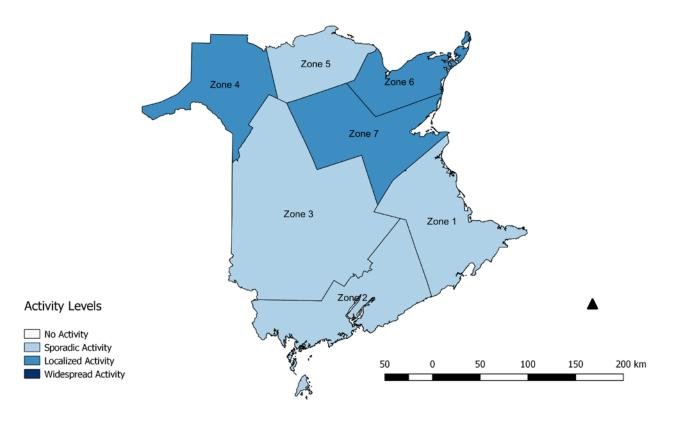
- 1) Influenza Laboratory Data¹
 - Influenza activity continues to increase.
 - Forty influenza cases were reported during week 20.
 - Since the beginning of the season, 113 cases have been reported, 112 influenza A (unsubtyped) viruses and 1 influenza B virus.

<u>Graph 1</u>: Number and percent of positive influenza specimens in New Brunswick by week, up to May 21, 2022 (data source: G. Dumont Lab results)



¹ Surveillance specimens are submitted by recruited New Brunswick Sentinel Practitioner Influenza Network (NB SPIN) practitioners, which are comprised of sites in Emergency Rooms, in Family Practice, in First Nations communities, in Nursing Home, in Universities and in Community Health Centers. Diagnostic specimens are submitted by physicians in the community/hospital setting. Influenza laboratory data is comprised of results from surveillance and diagnostic specimens. All laboratory specimens are tested using a real-time PCR assay, which is a rapid detection method designed for detection of all known variants of influenza A and B. All laboratory-confirmed cases are reported for the week when laboratory confirmation was received.

Figure 2: Influenza/ILI activity levels² by Health Zones, in New Brunswick, for week 20, season 2021/2022.



Localized activity is defined as evidence of increased ILI with lab confirmed influenza detection(s) and outbreaks in schools, hospitals, residential institutions and/or other types of facilities occurring in less than 50% of the influenza surveillance region.

² <u>No activity</u> is defined as no laboratory-confirmed influenza detections in the reporting week, however, sporadically occurring ILI may be reported. <u>Sporadic activity</u> is defined as sporadically occurring ILI and lab confirmed influenza detection(s) with no outbreaks detected within the influenza surveillance region.

Widespread activity is defined as evidence of increased ILI with lab confirmed influenza detection(s) and outbreaks in schools, hospitals, residential institutions and/or other types of facilities occurring in greater than or equal to 50% of the influenza surveillance region.

<u>Table 1</u>: Positive influenza cases³ by Health Region, in New Brunswick for reporting week, cumulative current and previous seasons. (data source: G. Dumont lab results up to May 21, 2022)

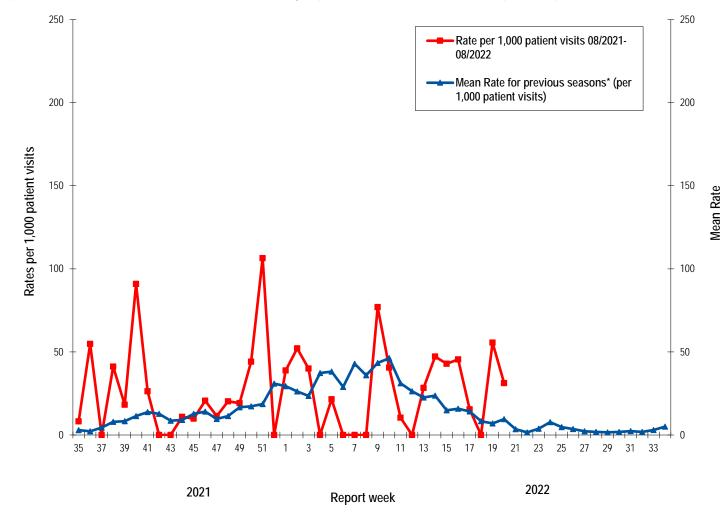
	Reporting period:						Cumulative: (2021/2022 season)						Cumulative: (2020/2021 season)					
	May/15/2022-May/21/2022						Aug./29/2021 –May/21/2022						Aug./23/2020 –Aug./28/2021					
					В	A & B					В	A & B					В	A & B
Zone	A					co- infection	А					co- infection	А				co- infectio n	
	A(H3)	(H1N1) pdm09	Unsubty ped/ Other	A Total	Total	Total	A(H3)	(H1N1) pdm09	Unsubty ped/ Other	A Total	Total	Total	(H3)	(H1N1) pdm09	Unsubty ped/ Other	A Total	Total	Total
Zone 1	0	0	20	20	0	0	0	0	41	41	0	0	0	0	0	0	1*	0
Zone 2	0	0	2	2	0	0	0	0	17	17	0	0	0	0	0	0	0	0
Zone 3	0	0	12	12	0	0	0	0	35	35	1	0	0	0	0	0	0	0
Zone 4	0	0	0	0	0	0	0	0	7	7	0	0	0	0	0	0	0	0
Zone 5	0	0	2	2	0	0	0	0	8	8	0	0	0	0	0	0	0	0
Zone 6	0	0	1	1	0	0	0	0	1	1	0	0	0	0	0	0	0	0
Zone 7	0	0	3	3	0	0	0	0	3	3	0	0	0	0	0	0	0	0
Total NB	0	0	40	40	0	0	0	0	112	112	1	0	0	0	0	0	1*	0

*This positive influenza detection is associated with recent live attenuated influenza vaccine receipt and does not represent community circulation of seasonal influenza viruses.

³ A small proportion of specimens tested using Rapid Tests are not included in the total number of cases.

2) ILI Consultation Rates⁴

- The ILI consultation rate was 31.3 per 1,000 patients visits for week 20. The ILI rate was higher than the expected levels for this time of year.
- During week 20, the sentinel response rate was 15% for both the FluWatch sentinel physicians and the NB SPIN practitioners.



Graph 2: ILI Consultation Rates in New Brunswick, by report week, season 2021/22 compared to previous seasons*

* The mean rate was based on data from the 1996/97 to 2020/2021 seasons and excludes the Pandemic season (2009/10, 2020/21).

⁴ A total of 27 practitioner sites (16 FluWatch sentinel physicians and 11 NB SPIN sites) are recruited this season to report the number of ILI patients and total patient consultations one day during a reporting week.

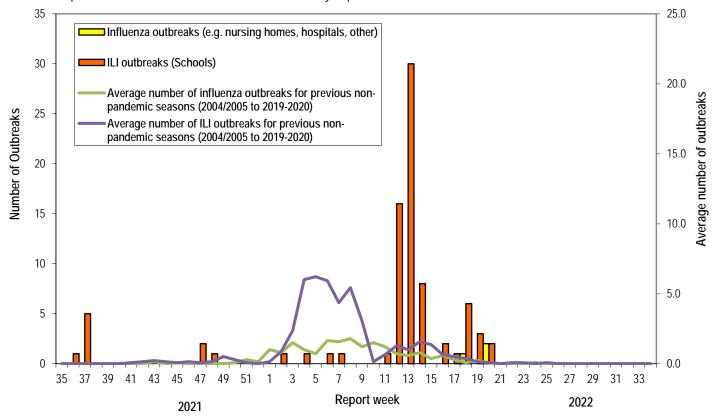
3) ILI and Laboratory-Confirmed Outbreak Data

<u>Table 2</u>: New ILI activity/outbreaks in New Brunswick nursing homes and schools* for the reporting week and current season.

	Ma	Cumulative # of				
	Lab-confirmed outbreaks in Nursing homes ⁵	ILI school outbreaks ⁶ *	Lab-confirmed outbreaks in Other settings ⁴	Cumulative # of outbreaks season 2021-2022*		
Zone 1	0 out of 15	0 out of 74	0	21		
Zone 2	0 out of 16	0 out of 81	0	7		
Zone 3	0 out of 16	0 out of 95	0	30		
Zone 4	1 out of 5	1 out of 22	0	6		
Zone 5	0 out of 2	0 out of 18	0	1		
Zone 6	0 out of 9	1 out of 35	0	4		
Zone 7	1 out of 5	0 out of 27	0	13		
Total NB	2 out of 68	2 out of 352	0	82*		

*During this influenza season, 2021-2022, the number of ILI outbreaks in school (based on greater than 10% absenteeism in school due to ILI symptoms, which for many schools cannot be determined) will likely be skewed due to the ongoing COVID-19 pandemic, specifically increased vigilance in schools to monitor and report absenteeism due to influenza-like-illness or COVID-like illness. Therefore, the number of ILI outbreaks in schools should be interpreted with caution and should not be compared to previous non-pandemic seasons.

<u>Graph 3</u>: Number of Influenza Outbreaks (nursing homes, hospitals, other)⁴ and ILI Outbreaks (schools)⁵ reported to Public Health in New Brunswick, by report week, season 2021/22.

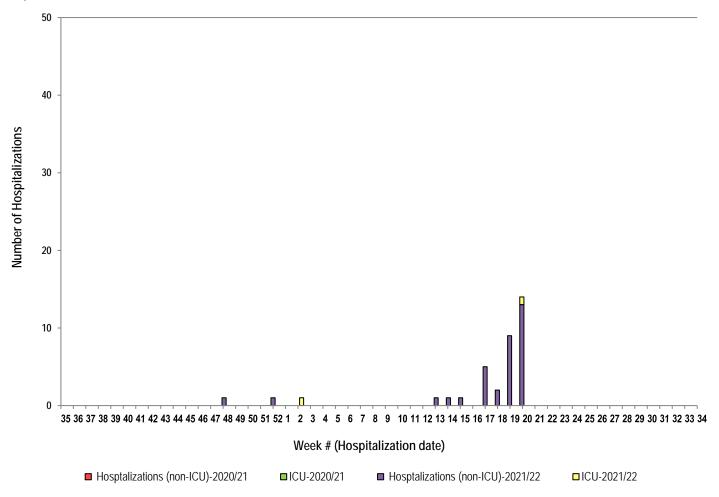


⁵ Two or more ILI cases within a seven-day period, including at least one laboratory-confirmed case of influenza. Outbreaks are reported in the week when laboratory confirmation is received.

⁶ Schools reporting greater than 10% absenteeism which is likely due to ILI.

4) Influenza associated Hospitalization⁷ and Death⁸ Surveillance⁹

<u>Graph 4</u>: Influenza associated Hospitalizations and ICU admissions in New Brunswick, by week of hospitalization for current and past season.*



*One death has been reported so far in season 2021-2022.

<u>National Flu Watch Program</u> - Additional information on influenza activity in Canada and around the world is available on the Public Health Agency of Canada's website at: <u>http://www.phac-aspc.gc.ca/fluwatch/</u>

Other Links:

World-<u>https://www.who.int/teams/global-influenza-programme/surveillance-and-monitoring/influenza-updates</u> Europe: <u>http://www.ecdc.europa.eu/en/healthtopics/seasonal_influenza/epidemiological_data/Pages/Weekly_Influenza_Surveillance_Overview.aspx</u> PAHO:<u>http://new.paho.org/hq/index.php?option=com_content&task=blogcategory&id=805&Itemid=569</u>] Australia: <u>http://www.health.gov.au/internet/main/publishing.nsf/Content/cda-surveil-ozflu-flucurr.htm</u>] New Zealand: [<u>http://www.surv.esr.cri.nz/virology/influenza_weekly_update.php</u> Argentina: <u>http://www.msal.gov.ar/</u> South Africa: <u>http://www.nicd.ac.za/</u>

US: www.cdc.gov/flu/weekly/

Prepared by the Communicable Disease Control Unit, Office of the Chief Medical Officer of Health, Tel: (506) 444-3044

⁷ Hospitalizations (including ICU admissions) are influenza associated; they may or may not be due to influenza.

⁸ Deaths are influenza associated; influenza may not be the direct cause of death.

⁹ In early January 2014, the Office of the Chief Medical Officer of Health implemented a new provincial surveillance system in collaboration with the Regional Health Authorities to monitor influenza-associated hospitalizations, intensive care unit admissions and deaths. A standardized Enhanced Surveillance Form is used to collect data on hospitalizations.