

# Daycare, school entry, and school program immunization report

Data for school year 2017/18

# **Table of Contents**

1.	Introduction	I
2.	Data Source	I
3.	Limitations	2
4.	Daycare - Proof of Immunization	3
4.	.1 Background	}
4.	.2 Data Summary, 2017/18	3
5.	Children Meeting Immunization Requirements for School Entry, 2017/18	ł
5.	.1 Background	ł
5.	.2 Overall Findings	ł
5.	.3 Findings by Individual Vaccine, 2017/18	ł
6.	School Immunization Programs	7
6.	.1 Background7	,
6.	.2 Data Summary: HPV Vaccine 2017/187	7
6.	.3 Data Summary: Tdap Vaccine 2017/18	)
6.	.4 Data Summary: Men-C-ACYW-135 Vaccines, 2017/1811	ł
6.	.5 Data Summary: Varicella Vaccine, 2017/18	)
Арр	pendices	5
Арр	pendix 1: New Brunswick Routine Immunization Schedule (as of November 2017)	5
Арр	endix 2: Immunization Requirement for Kindergarten Entry in NB	3
Арр	endix 3: History of the New Brunswick School Immunization Program	7

# List of Abbreviations

Abbreviation	Meaning
RHAs	Regional Health Authorities
NB	New Brunswick
CSDS	Client Service Delivery System
Men-C-C	Meningococcal Conjugate Group C
Men-C- ACYW-135	Meningococcal Conjugate Groups A, C, Y and W-135
MMR	Measles, Mumps, Rubella
IPV	Inactivated Polio
DTaP/ Tdap	Diphtheria, Tetanus, Acellular Pertussis
HPV	Human Papillomavirus

#### 1. Introduction

The purpose of this report is to provide a summary of daycare, school entry and school immunization program statistics in New Brunswick. This report describes immunization data for New Brunswick on children attending daycare, entering schools for the first time, and receiving vaccines through the schoolbased immunization programs in school year 2017/18<sup>1</sup>. Coverage rates are important measures of the success of immunization programs, serving as indicators of the level of population-wide protection against vaccine-preventable diseases. This report does not provide coverage rates in part due to the lack of a provincial vaccine registry; however, it is an attempt to disseminate existing immunization data that will inform policy and program planning.

The New Brunswick Department of Health funds immunization programs that provide protection against several vaccine preventable diseases. See Appendix 1: NB immunization Schedule.

Publicly funded vaccines are delivered through a network of immunization providers including physicians, pharmacists, nurse practitioners, midwives, and nurses. Public Health in the Regional Health Authorities (RHAs) works collaboratively with the Department of Education and Early Childhood Development to ensure compliance with the legislation and provide school-based immunization clinics. New Brunswick's immunization partners work together to increase vaccine coverage levels and deliver a quality immunization program.

#### 2. Data Source

The data summarized in this report was collected from the RHAs through a provincial reporting tool that contained aggregate-level regional data including both the numerator and denominator (e.g. number of students enrolled in the grade or assessed at daycare). This data was collected to inform regional and provincial immunization policies and programs. For additional details on the data elements, procedures or policies please see the New Brunswick Immunization Program Guide<sup>2</sup>.

#### Daycare Proof of Immunization Data

- Data include the total number of "infants and pre-schoolers" (i.e. children up to 4 or 5 years of age ) who attend a licensed daycare, those meeting or not meeting requirements as per the *Public Health Act*, and the reasons why requirements are not met.
- The main indicator is a one-time estimate of the percent of infants and pre-schoolers meeting immunization requirements during a school year in licensed daycares.

<sup>&</sup>lt;sup>1</sup> Data for previous school years (2012/13 to 2016/17) can be found online at: <u>https://www2.gnb.ca/content/gnb/en/departments/ocmoh/for\_healthprofessionals/cdc.html</u>

<sup>&</sup>lt;sup>2</sup> <u>http://www2.gnb.ca/content/gnb/en/departments/ocmoh/for\_healthprofessionals/cdc/NBImmunizationGuide.html</u>

## School Entry Immunization Requirements Data

- Data includes the total number of children entering kindergarten (i.e. 4 or 5 years of age, but would be turning 5 by December 31, of a calendar year), those meeting or not meeting requirements as per the *Public Health Act*, and the reasons why requirements are not met.
- The main indicator is an estimate of children entering kindergarten who met immunization requirements upon school entry.

#### School Immunization Data

- Data includes the total number of children in a grade in which there is a specified Public Health school immunization program, those immunized with the complete doses required, had incomplete immunization or no immunizations and the reasons why requirements are not met.
- The main indicator is the number of children in the specific grade that received a particular vaccine/vaccine series during the school year.

#### 3. Limitations

This report does not include immunization coverage<sup>3</sup> rates for specific vaccines, ages, and other categories. Immunization coverage statistics or their estimates would be based on accurate, complete and reasonably up-to-date immunization data from all providers for the population of interest (e.g. immunization registry). Currently New Brunswick does not have a comprehensive immunization registry and therefore accurate tracking of those who are immunized and obtaining a provincial picture of population level vaccine coverage is unavailable. Some components of immunization records are captured in a variety of systems which are not currently integrated. As a result of these inefficiencies, the information presented in this report has been obtained from regional reporting.

Data for daycare and school entry represent children with proof of immunization, i.e. an up-to-date for age vaccination record has been submitted by the parents/guardian. Incomplete records (i.e. records not up-to-date for age) do not necessarily indicate that a vaccine was not administered but could be due to not having the updated records. In addition, the absence of a record is not evidence that a child is unvaccinated but may be due to non-submission by parents or a lost record. Lost records can be difficult to replace as there can be a cost associated to obtaining a new one and in some instances the records are no longer accessible.

The data in this report summarizes the most complete, and accurate data available for public health immunization programs including proof of immunization for children attending day care, immunization requirements at school entry, and school immunization programs.

<sup>&</sup>lt;sup>3</sup> HPV statistics are the only exception that can approximate coverage rate if population estimates are used for the denominator for age group of interest. The numerator is likely a very good estimate to the population true value as there is a solo immunizer type (Public Health) and all the records are entered in the Client Service Delivery System (CSDS) and summarized in the school spreadsheets.

## 4. Daycare - Proof of Immunization

#### 4.1 Background

The *Reporting and Diseases Regulation 2009-136*, under the *Public Health Act,* states that all children attending a licensed daycare must demonstrate proof of immunization against the following diseases: diphtheria, tetanus, polio, pertussis, measles, rubella, mumps, varicella, meningococcal disease, Haemophilus influenza type B and pneumococcal disease.

Daycare operators are responsible to ensure that children who attend the daycare centre have proof of immunization against specific diseases or documented exemption or objection. The RHAs are responsible to ensure that the population in their geographic region is optimally immunized. Public Health Nurses verify compliance with the *Public Health Act* regulations and provide catch-up opportunities for all those children not meeting age-appropriate immunization requirements.

The daycare data provides a limited amount of information on the immunization status as the daycare population is a mix of different age groups and the requirement of being up-to-date with immunization is different for each of these age groups. Therefore, this data should not be used out of this context as it does not represent a coverage rate or protection rate within the daycare.

#### 4.2 Data Summary, 2017/18

- In 2017/18 school year, Public Health nurses visited 308 licensed daycares across the Province; 9494 infants and preschoolers (i.e. children up to 4 or 5 years of age) were assessed for proof of immunization.
- 46.7% of children attending a licensed daycare <u>did</u> meet immunization requirements. An average of 2% of children had either a medical exemption or a signed parental/legal guardian objection form; 11% of children had no proof of immunization; and 40 % had no proof of being up-to-date with immunizations.
- Zones with the highest to lowest proportion of children that met immunization requirements are Z7 (54%), Z5 (52.2%), Z6 (52.1%), Z4 (51%), Z1 (49.5%), Z2 (42.3%) and Z3 (38.9%).
- Among different age groups, the proportion of children from 18 months to less than 4 years of age meeting immunization requirement was the highest (62.2%), followed by children between 12 to less than 18 months of age (45.3%), then children less than 12 months of age (43.6%) and last were the preschoolers (4 years and older) of which 26.8% were up-to-date.

**Graph 1.** Percentage of children meeting or not meeting immunization requirements for daycare attendance in New Brunswick, by age group, 2017/18.

$\begin{array}{rrrr} 100.0\% & -\\ 80.0\% & -\\ 60.0\% & -\\ 40.0\% & -\\ 20.0\% & -\\ 20.0\% & -\\ 0.0\% & -\\$				
0.0% -	<12 months (n=78)	12 months to <18 months (n=519)	18 months to <4 years (n=5023)	4 years+ (n=3874)
■% No records provided	23.1%	11.4%	9.5%	12.6%
■% Not meeting imms req.	25.6%	42.0%	26.3%	57.9%
□% Exemptions and/or Objections	7.7%	1.3%	2.1%	2.7%
■% Meeting imms req.	43.6%	45.3%	62.2%	26.8%

# 5. Children Meeting Immunization Requirements for School Entry, 2017/18

# 5.1 Background

Proof of immunization has been a requirement for children entering New Brunswick schools since 1982. Over the years, enhancements to the publicly funded immunization program and the *Public Health Act* have led to changes in the immunization requirements for school entry.

(Please Refer to Appendix 2. History of School Entry Immunization Requirements.)

The *Reporting and Diseases Regulation 2009-136* under the *Public Health Act,* states that all children entering NB schools must demonstrate proof of immunization against the following diseases: diphtheria, tetanus, polio, pertussis, measles, rubella, mumps, varicella and meningococcal disease, in accordance with New Brunswick immunization schedule.

The Department of Education and Early Childhood Development works with the RHAs to ensure proof of immunization of all children entering New Brunswick schools for the first time. Although the proof of immunization is required for all children entering New Brunswick schools for the first time, currently only kindergarten statistics are submitted yearly to the Office of the Chief Medical Officer of Health.

#### 5.2 Overall Findings

- In 2017/18, 76.4% of children entering kindergarten had met immunization requirements. This was slightly lower than the previous school year when 78.3% were deemed meeting requirements.
- The decrease in the overall proportion meeting immunization requirement were mainly driven by the marked decrease in this indicator in Zones 4, 5 and 6. This decrease was marked in Zone 5, which showed a 20% decrease compared to the last school year. Zone 1 reported an increase in the proportion of students meeting immunization requirements when compared to the previous year (+2%). Whereas, Zones 2, 3 and 7 have shown a slight decrease (-1.8%, -1.5% and 1.7% respectively) compared to the previous school year.
- The overall parental objection decreased to 2.0% in 2017/18, compared to 2.3% in 2016/17. Despite the decrease compared to previous year, Zone 4 still has the highest proportion among the other zones with 4.6% of parents/guardians objecting to get their children immunized.
- 5.4% of children entering kindergarten didn't have any immunization records submitted. Zone 5 showed the highest proportion since immunization records were not available for almost 10% of their kindergarten children.

# 5.3 Findings by Individual Vaccine, 2017/18

- Among students with proof of immunization, the highest to lowest proportion of up-to-date immunizations (by individual vaccine) was: Men-C-C (89.1%), MMR (87%), Varicella (86.3%), DTaP and IPV (each 77.6%).
- Among students with incomplete proof of immunization for IPV, 59.1% of the children were missing only the 4-year old booster dose. The DTaP booster dose accounted for 58.8% of all children deemed not up-to-date for this vaccine. 19.6% and 18.4% of children were missing the last dose of Varicella and MMR respectively.

**Graph 2.** Percentage of students meeting requirements for school entry through immunization, or medical exemption, objections, or not meeting requirements, New Brunswick, 2017/18.



**Graph 3.** Percentage of students meeting requirements for school entry through immunization, by Health Zone, New Brunswick, 2016/17 to 2017/18.

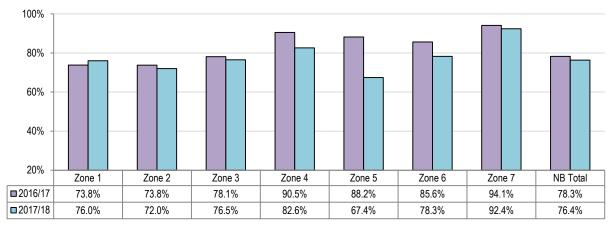
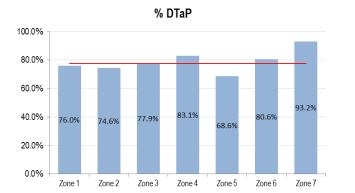
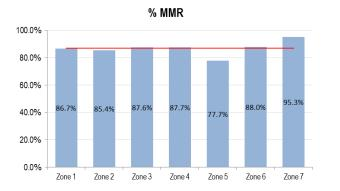
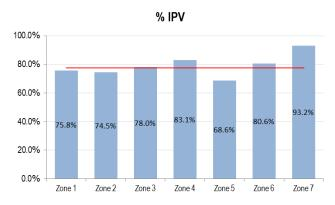


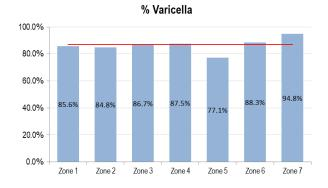


Figure 1. Proportion of students up-to-date with individual vaccine by Health Zone compared to the NB average,

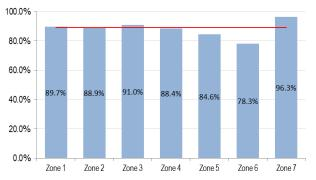












# 6. School Immunization Programs

# 6.1 Background

School-based immunization programs are critical to improving the duration of protection against a number of childhood diseases, as well as initiating protection for other infections that can occur later in life (e.g. human papillomavirus). Immunization in the school setting can be more effective in obtaining higher coverage rates than would be achieved in other ways. Through collaboration with the Department of Education and Early Childhood Development, Public Health Nurses have successfully implemented many school-based immunization programs throughout the province. Catch-up immunization programs have also enabled additional age groups to be immunized during these campaigns.

Please refer to Appendix 3 for more history on School Immunization Programs in NB.

# 6.2 Data Summary: HPV Vaccine 2017/18

- In 2017/18, the HPV vaccine started to be offered to grade 7 male students.
- Overall, 72% of all grade 7 students (both females and males) completed their HPV immunization.
- The immunization uptake for female and male students is described below in more details.

#### 6.2.1 Grade 7 female students

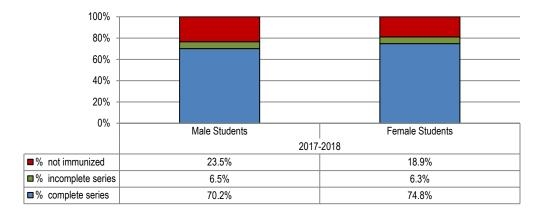
- In 2017/18, a similar proportion of female students completed their HPV immunization (74.8%) compared to 74.7% in 2016/17.
- Most of the zones had slightly lower proportions with complete series compared to the previous school year with the exception of Zone 2 where the proportion has increased by 4.5%.
- Zones with the highest to lowest proportion with complete series were Z7 (83.1%), Z6 (77.3%), Z2 (76.8%), Z1 (73.9%), Z3 (72.7%), Z4(71.5%), and Z5 (69.7%).
- The proportion of female students not immunized was lower than that reported in 2016/17 (18.9% and 21.1% respectively).
- Of those female students not immunized (n=685), 57% did not provide a reason either because they did not return the consent form (15%) or they submitted a consent form but did not indicate a reason (42%), 6% had safety concerns, 5% provided reasons of religious/conscience, 5% did not show up for the appointment, 4% did not think they needed it and 23% had "other reasons".
- The proportion of female students with incomplete series increased in 2017/18 compared to 2016/17 (6.3% versus 4.3% respectively). Among the 230 female students who did not complete the series (had only 1 dose): 42% did not show up to the appointment, 56% had "other reasons", and 2% had consent withdrawn.

# 6.2.2 Grade 7 male students

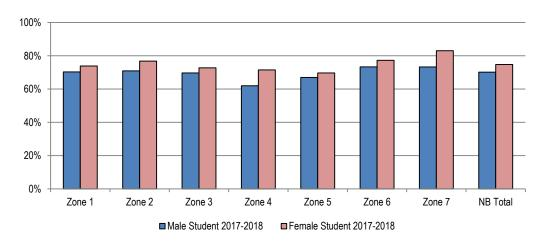
- Less male students completed their immunization compared to female students.
- Among the male students, 70.2% completed their vaccination series, 6.5% had only one dose and 23.5% were not immunized.
- Zones with the highest to lowest proportion with complete series were Z7 and Z6 (each was 73.3%), Z2 (71%), Z1 (70.3%), Z3 (69.7%), Z5 (67%), and Z4 (62%).
- Among the 239 male students who did not complete the series (had only 1 dose): 52% did not show up to the appointment, 47% had "other reasons", and 1% had consent withdrawn.

Of those male students not immunized (n=867), 63% did not provide a reason either because they did not return the consent form (25%) or they submitted a consent form but did not indicate a reason (38%), 5% had safety concerns, 5% provided reasons of religious/conscience, 5% did not show up for the appointment, 2% did not think they needed it and 20% had "other reasons".

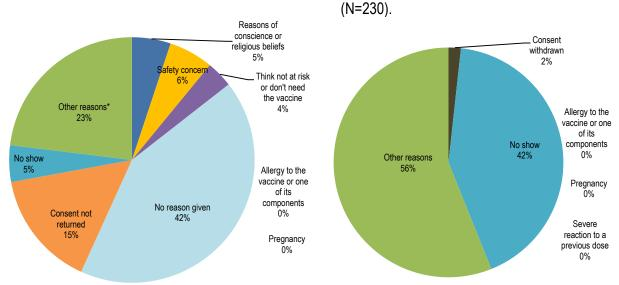
**Graph 4.** Percentage of male and female students with complete or incomplete HPV vaccine series, or not immunized, New Brunswick, 2017/18.



**Graph 5.** Percentage of students with complete HPV vaccine series, by Health Zone and sex of the student, New Brunswick, 2017/18.



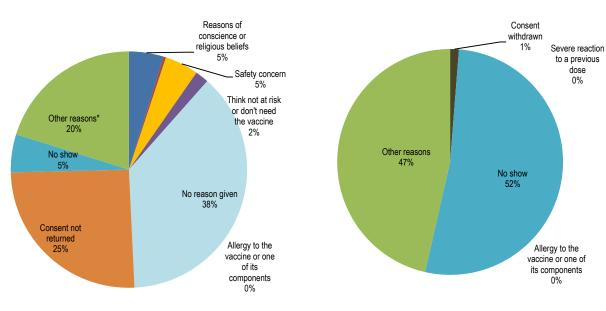
Graph 6. Reasons for incomplete or no immunization with HPV vaccine among grade 7 female students, New Brunswick, 2017/18.



Graph 7. Reasons for incomplete or no immunization with HPV vaccine among grade 7 male students, New Brunswick, 2017/18.

- C- Reasons for no immunization (N=869).
- D- Reasons for incomplete series of immunization, (N=239).

B- Reasons for incomplete series of immunization,



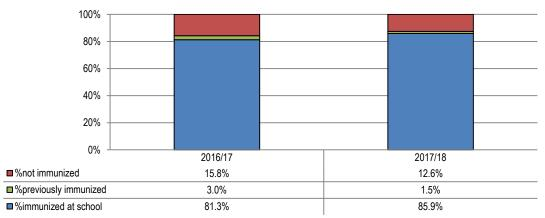
Reasons for no immunization (N=685).

A-

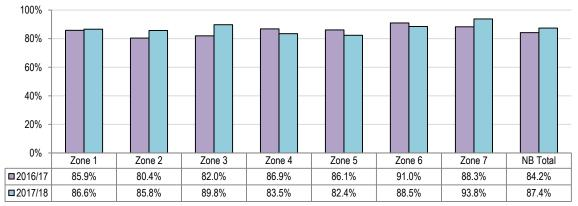
# 6.3 Data Summary: Tdap Vaccine 2017/18

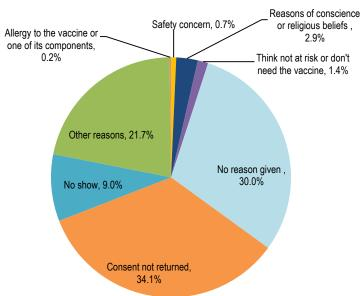
- The proportion of students immunized with Tdap increased compared to that of the previous school year (87.4% and 84.2% respectively). Most of the students were immunized during the school year, and the rest were previously immunized.
- The proportion immunized increased in Z1, Z2, Z3 and Z7 and decreased in Z4, Z5 and Z6 in 2017/18 compared to 2016/17.
- Zones with the highest to lowest proportion immunized:, Z7 (93.8%), Z3 (89.8%), Z6 (88.5%), Z1 (86.6%), Z2 (85.8%), Z4 (83.5%), and Z5 (82.4%).
- Of those students not immunized (n=911), 64.1% did not provide a reason either because they submitted a consent form but did not indicate a reason (30%) or did not return the consent (34.1%), 9% did not show up to the appointment, 2.9% provided reasons of religion/conscience, 1.4% did not think they needed the vaccine because they had enough doses (of which most had their last dose before the age of 11 years which is considered an invalid adolescent dose), 0.7% had safety concerns and the remaining 22% had "other reasons".

**Graph 7.** Percentage of students immunized with Tdap vaccine at school, previously immunized, or not immunized, New Brunswick, 2016/17 and 2017/18.



**Graph 8.** Percentage of students immunized with Tdap vaccine (both at school or previously immunized), by Health Zone, New Brunswick, 2016/17 and 2017/18.



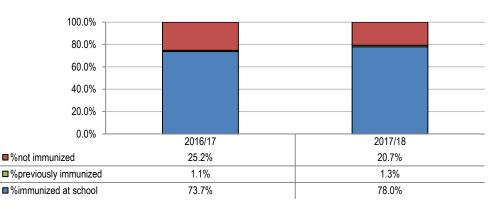


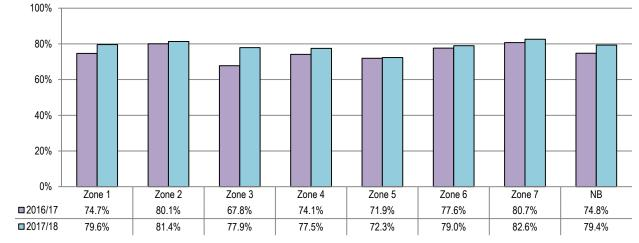
**Graph 9.** Reasons for no immunization with Tdap vaccine among grade 7 students, New Brunswick, 2017/18 (N=911).

#### 6.4 Data Summary: Men-C-ACYW-135 Vaccines, 2017/18

- The proportion of students immunized increased in 2017/18 compared to the previous school year with 79.4% receiving the Men-C-ACYW-135. Most of the students were immunized during the school year and the rest were immunized previously.
- Proportions have increased in all the zones compared to the previous year with the highest increase observed in Z3 (+10%).
- Zones with the highest to lowest proportion of students immunized are Z7 (82.6%), Z2 (81.4%), Z1 (79.6%), Z6 (79%), Z3 (77.9%), Z4 (77.5%), and Z5 (72.3%).
- Of those students not immunized (n=1571), 76% did not provide a reason either because they submitted a consent form but did not indicate a reason (18%) or did not return the consent (58%), 10% did not show up to the appointment, 2% provided reasons of religion/conscience, 0.6% had safety concerns, and the remaining 12 % had "other reasons".

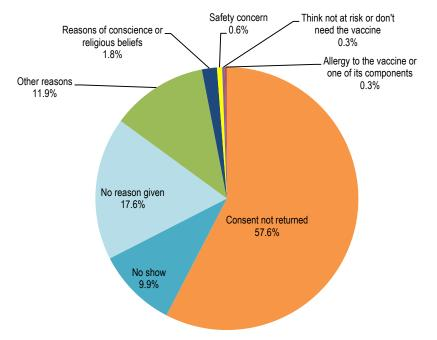
**Graph 10.** Percentage of students immunized with Men-C-ACYW-135 vaccines at school, previously immunized, or not immunized, New Brunswick, 2016/17 and 2017/18.





**Graph 11.** Percentage of students immunized with Men-C-ACYW-135 vaccines at school, or previously immunized by Health Zone, New Brunswick, 2016/17 and 2017/18.

**Graph 12.** Reasons for no immunization with Men-C-ACYW-135 vaccines among grade 9 students, New Brunswick, 2017/18 (N=1571).

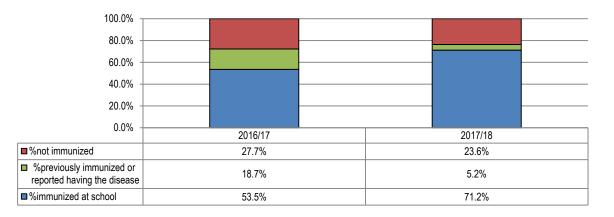


# 6.5 Data Summary: Varicella Vaccine, 2017/18

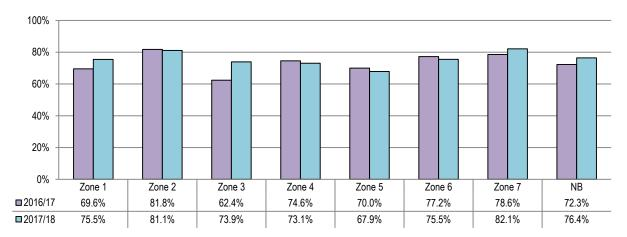
- The varicella vaccine catch-up started for grades 9 and 10 in 2015/16, and will continue for grade 9 only until 2022/23.
- 76.4% of grade 9 students were immunized against varicella: most of these students were vaccinated during the school year and the rest were vaccinated previously or already had the disease. This is a slightly higher proportion compared to last school year when 72.2% were immunized.

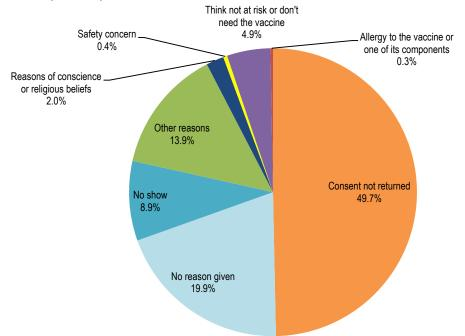
- Zones with the highest to lowest proportion of students immunized are Z7 (82.1%), Z2 (81.1%), Z1 and Z6 (both at 75.5%), Z3 (73.9%), Z4 (73.1%), and Z5 (67.9%).
- Of those students not immunized (n=1785), 69.6% did not provide a reason either because they submitted a consent form but did not indicate a reason (19.9%) or did not return the consent (49.7%), 9% did not show up to the appointment, 5% did not think they were at risk or they needed the vaccine, 2% provided reasons of religion/conscience, and the remaining 13.9% had "other reasons" including safety concerns.

**Graph 13.** Percentage of grade 9 students immunized with varicella vaccine at school, previously immunized/had the infection, or not immunized, New Brunswick, 2016/17 and 2017/18.



**Graph 14.** Percentage of grade 9 students immunized with varicella vaccine at school, previously immunized/had the infection, by Health Zone, New Brunswick, 2016/17 and 2017/18.





**Graph 15.** Reasons for no immunization with varicella vaccine among grade 9 students, New Brunswick, 2017/18 (N=1785).

# Appendices

Appendix	1:	New	<b>Brunswick</b>	<b>Routine</b>	Immunizatio	n Schedule	(as of	November 2017

New		Routine Immu	nization Schedule
Brunswid	čk		
n the Routine Immunizatio	on Schedule are provided by I	et by the Chief Medical Officer of Public Health and other health-cr ovide the best protection agains	f Health. Vaccines recommended are providers throughout New it vaccine preventable diseases.
Routine Childhood Im	nunization Schedule		
Age/Grade		Vaccine	
Birth		Hepatitis B	
2 months		Hepatitis B DTaP-IPV-Hib <sup>1</sup> Pneumococcal conjugate Rotavirus	
4 months		DTaP-IPV-Hib Pneumococcal conjugate Rotavirus	
6 months		Hepatitis B DTaP-IPV-Hib	
12 months		MMRV <sup>2</sup> Meningococcal conjugate Pneumococcal conjugate	
18 months		DTaP-IPV-Hib MMRV	
6 months to 18 years		Influenza (yearly)	
4 years		DTaP-IPV or Tdap-IPV <sup>3</sup>	
Grade 7 Grade 9		HPV <sup>4</sup> + Tdap <sup>5</sup>	ACV04/125
Grade 9		Meningococcal conjugat	PACTW-135
Targeted / Catch-up In	nmunization Campaign for	Adolescents born 2000-2008	
Grade	Vaccine	Start Date	End Date
9	2nd dose Varicella	2016-17 school year	2022-23 school year
Routine Adult Immuni	zation Schedule		
Age		Vaccine	
Adulthood 18 years of age and older		Td <sup>e</sup> should be given every Tdap should replace one	
≥65 years		Pneumococcal polysacch	aride
65 years and older		Influenza (yearly)	
Adults born after 1970 she immunization.	ould contact their health-care	provider or Public Health office	for information about MMR
charge to those at increas	ed risk of complications from	lew Brunswick six months of age influenza, including those 65 ye re information on others eligible	ars of age and older. Please consult
	lular pertussis, inactivated polio, & Haemoph		

#### Appendix 2: Immunization Requirement for Kindergarten Entry in NB

Children are considered up-to-date with immunizations for school entry (kindergarten) if they have received the full number of valid and required vaccine doses according to age and against the diseases cited in the *Reporting and Diseases Regulation 2009-136, Public Health Act.* 

**Valid dose:** A dose is considered valid if administered at recommended age (or acceptable minimum age for dose), recommended time interval (or acceptable minimum interval from previous dose) and recommended spacing between blood products and live attenuated vaccines.

#### Full number of vaccine doses required per antigen (i.e. complete series):

- Before 2010/11: measles (1 dose), mumps, (1 dose), rubella (1 dose), diphtheria (3 doses), tetanus (3 doses) and poliomyelitis (3 doses);
- From 2010/11 to 2013/14: measles (2 doses), mumps, (2 doses), rubella (2 doses), diphtheria (5 doses), pertussis (5 doses), tetanus (5 doses), poliomyelitis (4 doses), varicella (1 dose) and meningococcal (1 dose);
- **2014/15 onwards:** measles (2 doses), mumps, (2 doses), rubella (2 doses), diphtheria (5 doses), pertussis (5 doses), tetanus (5 doses); poliomyelitis (4 doses), varicella (2 doses) and meningococcal (1 dose).

Note: Children who did not start routine immunization during early infancy (i.e. late starters) follow an alternate schedule and may be considered up-to-date with less doses as per the Canadian Immunization Guide<sup>4</sup>. Example: If the 4th dose of DTaP is administered after the 4th birthday, the 5th dose in not necessary.

<sup>&</sup>lt;sup>4</sup> <u>https://www.canada.ca/en/public-health/services/canadian-immunization-guide.html</u>

# Appendix 3: History of the New Brunswick School Immunization Program

						School Yea	r				
	2004/5	2005/6	2006/7	2007/8	2008/9	2009/10	2010/11	2011/12	2012/13	2013/14- 2016/17	2017/18
Grade 6											
Grade 7											
Grade 8											
Grade 9											
Grade10											
Grade11											
Grade12											
	Routine In	nmunization s	Schedule								
	Targeted/0	Catch-up Can	npaign								
	Outbreak										

**Table 1.** History of the New Brunswick school immunization program - Tdap vaccine, as of June 2018.

- **2003 and earlier:** A tetanus, diphtheria vaccine (Td) was offered to students in grade 11 as part of the school-based immunization program in NB.
- 2004/5: A combined tetanus, diphtheria and acellular pertussis vaccine (Tdap) replaced the Td vaccine. The Tdap booster was moved from grade 11 to 9 with a catch-up program extended to students in grades 10 to 11.
- **2005/6:** Tdap vaccine was offered to students in grade 9.
- 2006/7, 2007/8 and 2008/9: Tdap vaccine was offered to students in grade 6 as part of a three year catch-up program. This vaccine was also offered to students in grade 9.
- **2009/10, 2010/11 and 2011/12 :** Tdap vaccine offered to students in grade 9 was on hold due to the completion of a three year catch-up program in grade 6.
- **Spring 2012**: From May to mid-June 2012, a school-based immunization campaign was implemented to prevent the continued rise of pertussis in school age children. Students in grades 6, 7 and 8 in the most affected areas (Health Zones 1 & 2) received Tdap vaccine.
- **2012/13:** Students in grades 7, 8, 9 in less affected areas (Health Zones 3,4,5,6, & 7) were offered immunization in the fall of 2012. The adolescent Tdap booster was re-introduced in grade 7 (instead of Grade 9) with a catch-up program extended to students in grades 8 and 9.
- 2013/14 onwards: The adolescent Tdap booster was offered to grade 7 students only.

						School `	Year				
	2004/5	2005/6	2006/7	2007/8	2008/9	2009/10	2010/11	2011/12	2012/13- 2014/15	2015/16- 2016/17	2017/18
Grade 5											
Grade 6											
Grade 7						*					
Grade 8							*				
Grade 9											
Grade10											
Grade11											
Grade12											
	Routine In	nmunizatior	Schedule								
	Targeted/	Catch-up Ca	mpaign								
	Outbreak	Campaign									

#### Table 2. History of the New Brunswick school immunization program - HPV vaccine, as of June 2018.

- 2008/09, 2009/10, 2010/11, 2011/12, 2012/13: A series of 3 doses of human papillomavirus quadrivalent vaccine (HPV4) was offered to female students in grade 7 as part of the school-based immunization program in NB. The vaccine was also offered to female students in grade 8 as part of a 1 year catch-up program.
- \* 2009/10: The HPV4 vaccine was delayed in some areas of the province because of the H1N1 mass immunization campaign.
- \* 2010/11: The HPV4 vaccine was offered to female students in grade 8 where delays occurred because of the H1N1 campaign (catch-up program).
- **2015/16- 2016/17:** A series of 2 doses of human papillomavirus quadrivalent vaccine (HPV4) was offered to female students in grade 7 as part of the school-based immunization program in NB.
- **2017/18 onwards:** A series of 2 doses of human papillomavirus quadrivalent vaccine (HPV4) was offered to both male and female students in grade 7 as part of the school-based immunization program in NB.

					s	chool Year				
	2004/5	2005/6	2006/7	2007/8	2008/9	2009/10	2010/11	2011/12	2012/13- 2016/17	2017/18
Grade 5	*									
Grade 6	*									
Grade 7	*									
Grade 8	*									
Grade 9										
Grade 10	*									
Grade 11	*									
Grade 12	*									
	Men C-	C (2004/05 -	2005/06)			Men C - A	CYW-135 (2	2007/08 - 2012	/13)	•
	Routine li	mmunizatior	n Schedule							
	Targeted/	Catch-up Ca	mpaign							
	Outbreak	Campaign								

**Table 3.** History of the New Brunswick school immunization program – meningococcal vaccine, as of June 2018.

- 2004/05, 2005/06, 2006/07: A meningococcal conjugate C vaccine (Men-C-C) was offered to students in grade 9 as part of the school-based immunization program in NB.
- \* 2005: A mass immunization campaign was implemented from May-June 2005 in Westmorland, Kent and Albert counties; 16,000 students in grades 5-12 and young adults up to 19 years of age were offered a meningococcal conjugate C vaccine (NeisVac C.)
- **2005/06:** The meningococcal conjugate C vaccine was offered to students in grades 10-12 in other areas of the province as part of a catch-up program.
- **2007/08 onwards:** The monovalent meningococcal conjugate vaccine (Men-C-C) was replaced by the quadrivalent meningococcal vaccine (Men-C-ACW135). Men-C-ACW135 vaccine was offered to students in grade 9 as part of the school-based immunization program in NB.

				Sch	ool Year			
	2004/5*	2005/6	2006/7	2007/8	2008/9	2009/10	2010/11	2011/12
Grade 5								
Grade 6								
Grade 7								
Grade 8								
Grade 9								
Grade 10								
Grade 11								
Grade 12								
	Routine In	munizatio	n Schedule	I				
	Targeted/0	Catch-up Ca	ampaign					
	Outbreak							

Table 4. History of the New Brunswick school immunization program - MMR vaccine, as of June 2018.

#### Summary

- 2007/08: A MMR vaccine was offered to students in grade 12 as part of an outbreak response to mumps cases in New Brunswick. Students who had not previously received 2 doses of MMR vaccine were offered 1 dose of MMR vaccine.
- 2008/09- 2011/12: Students in grade 12 were offered a second dose of MMR vaccine as part of a six year catch-up campaign. In the school year 2011/12, students in Grade 11-12 were offered MMR vaccine. The catch-up campaign was completed 1 year sooner than planned because of a measles outbreak in Quebec and the increasing number of cases occurring throughout Canada, United States and Europe.

**\*NOTE :** The MMR vaccine was also offered to young adults 24 years or younger and post-secondary students born in 1970 or later who had not previously received 2 doses of MMR vaccine.

				Scho	ol Year							
	2015/16	2017/18	2017/18	2018/19	2019/20	2020/21	2021/22	2022/23				
Grade 5												
Grade 6												
Grade 7												
Grade 8												
Grade 9												
Grade 10												
Grade 11												
Grade 12												
	Routine Im	Routine Immunization Schedule										
	Targeted/C	Targeted/Catch-up Campaign										
	Outbreak Campaign											

**Table 5.** History of the New Brunswick school immunization program - varicella vaccine catch-up campaign plan, as of June 2018.

- A catch-up program for the second dose of varicella vaccine was introduced in the 2015/16 school year for grade 9 and 10 students.
- The vaccine will continue to be offered to grade 9 students in the 2017/18 school year through to 2022/23.